

GPU DATA WAREHOUSE FOR MASSIVE DATA ANALYTICS



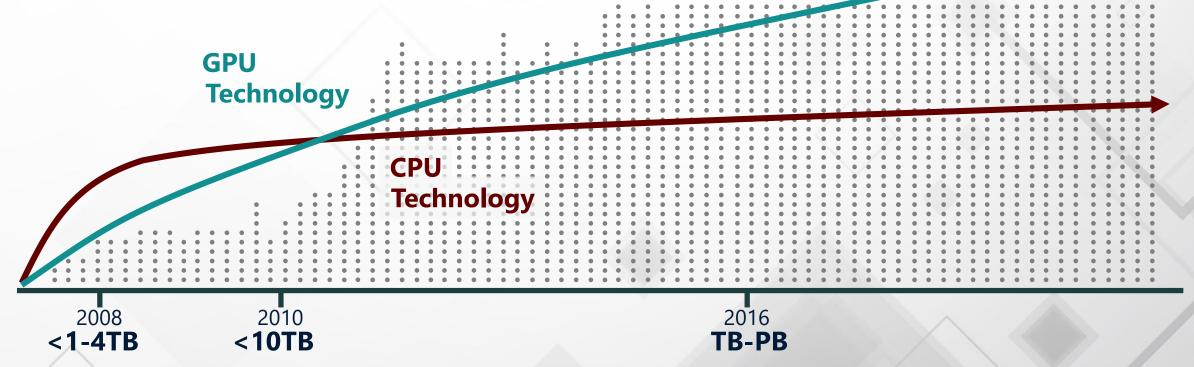
£ 60+ Employees



Strategic Partnership with Alibaba Cloud

OHQ in 7 WTC New York | R&D in Tel Aviv

YOUR DATA STORES ARE GROWING EXPONENTIALLY





BUT YOUR DATABASE WASN'T BUILT TO HANDLE THIS LEVEL OF DATA

1970s-1990s

Classic Relational zone

1990-2010

MPP zone


2005-2010

In-Memory zone

2010...

Massive Data zone





SQREAM DB

GPU-ACCELERATED DATA WAREHOUSE









SQREAM DB

COMPLEMENTS YOUR EXISTING DATA STORES



- Massively parallel engine
- Faster and smaller than CPUs



- Python, Al, Jupyter, etc.
- Built for data science



MASSIVELY SCALABLE

- Terabytes to petabytes
- Not limited by RAM



- 100 TB in a 2U server
- Highly cost-efficient



SQL DATABASE

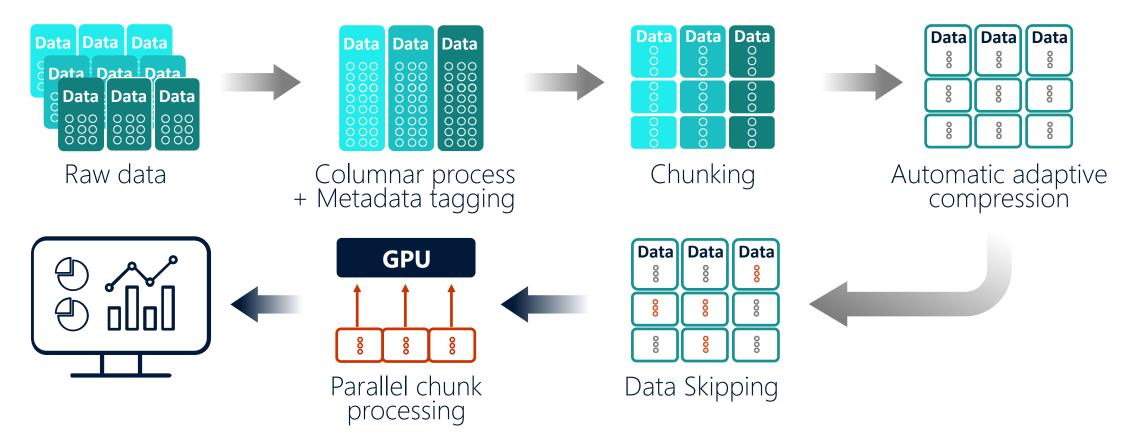
- Familiar ANSI SQL
- Standard connectors



- Ingests 3 TB/hr/GPU
- Powerful columnar storage
- Always-on compression



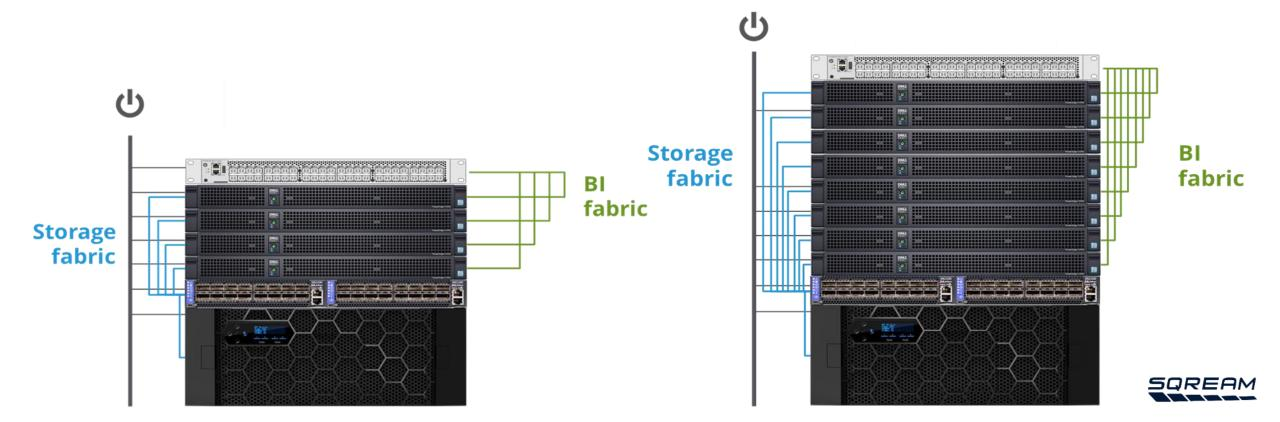
HOW IT WORKS






SCALE-UP OR OUT

- Scale up by expanding attached storage
- Scale out by adding additional compute nodes





RETAIL

Monitor Competitors Customer Experience Operational Decisions



HEALTHCARE

Care Management IOT Devices Genomic Research



Customer 360 Competitive Analysis Network Optimization

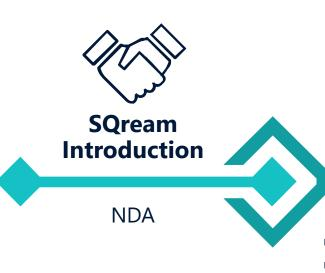


FINANCE

Fraud analysis
Risk consolidation
Customized services



PROOF OF VALUE





PoC Plan and Scope





Internal **Evaluation**



Kickoff

- Use case in detail
- KPIs
- Schema and queries
- Data samples



- Load and test
- Query optimization

- HW and SW recommendations
- ETL process design



OUR PARTNERS

Cloud









Infrastructure

















Storage and Network































FEEL FREE TO CONTACT

Ayelet Heyman, Vice President Product ayeleth@sqream.com | www.sqream.com

ADDRESS

Headquarters, 7 WTC 250 Greenwich Street New York, New York

WE ARE SOCIAL







